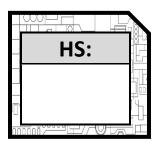
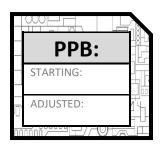
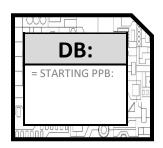
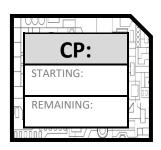
STARSHIP DESIGN WORKSHEET

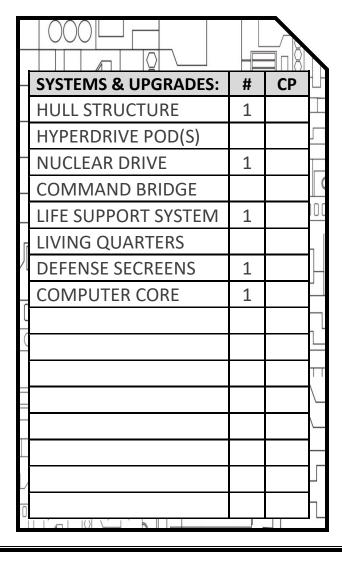
SHIP'S NAME:			BEAM:	TYPE:	#	
SHIP'S CLASS:			TORP:	TYPE:	#	
COMMAND RANK:			TELEPORT CAP:		#	
BENEFIT OF RANK:	HS x 1d12		SICKBAY CAP:		#	
CREW COMP:	MIN:	MAX:	SHUTTL	E SHIPS:	#	
						i

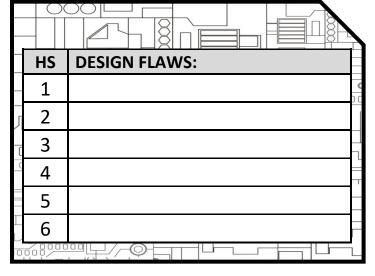


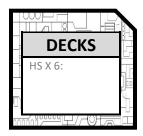


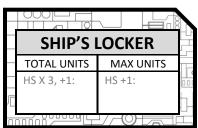














USE BACK SIDE FOR ADDITIONAL ENTRIES

STARSHIP DESIGN WORKSHEET

